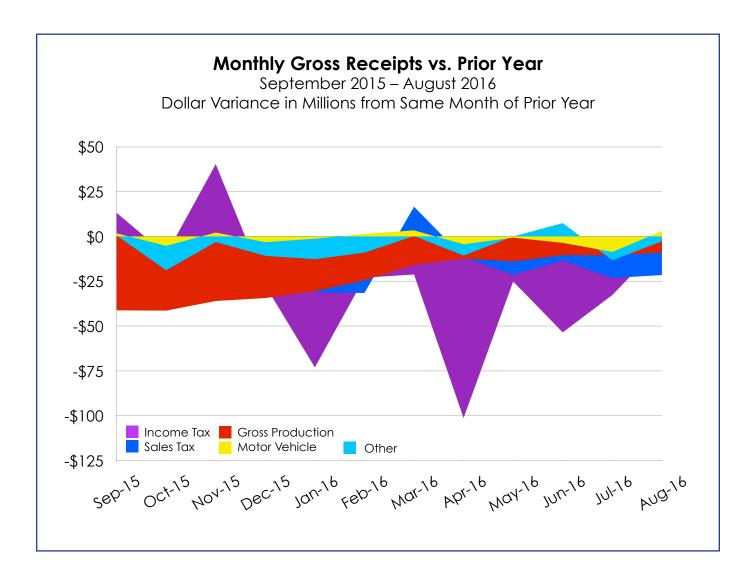
Gross Receipts to Treasury

PRELIMINARY	MONTHLY COMPARISON		•	
		Variance From Prior Year		
(In \$ millions)	August-15	August-16	\$	%
Income Tax	258.17	254.20	-3.97	-1.5%
Gross Production	40.84	31.81	-9.02	-22.1%
Sales Tax (1)	372.77	351.22	-21.54	-5.8%
Motor Vehicle	65.72	68.67	2.95	4.5%
Other Sources (2)	129.05	126.31	-2.74	-2.1%
TOTAL REVENUE	866.55	832.22	-34.33	-4.0%

⁽¹⁾ Includes Collections for Counties and Municipalities

Details may not sum due to rounding.



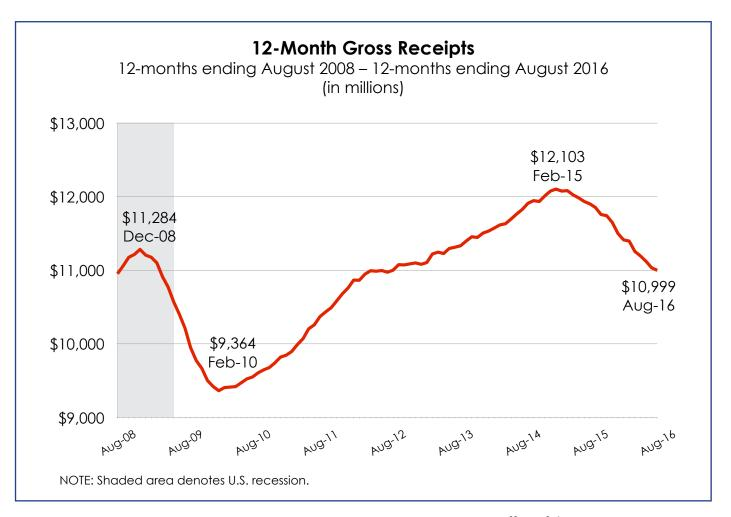
⁽²⁾ Gross Collections from OTC

Gross Receipts to Treasury

PRELIMINARY	12 Month Period Ending SEPT 2015 - AUG 2016		Summary	
	Prior Year	Current Year		
(In \$ millions)	SEPT 2014 - AUG 2015	SEPT 2015 - AUG 2016	Variance From Prior Year	
			\$	%
Income Tax	4,404.95	4,087.03	-317.92	-7.2%
Gross Production	627.25	347.04	-280.21	-44.7%
Sales Tax (1)	4,459.78	4,242.42	-217.37	-4.9%
Motor Vehicle	768.41	753.11	-15.30	-2.0%
Other Sources (2)	1,642.35	1,569.35	-73.00	-4.4%
TOTAL REVENUE	11,902.74	10,998.94	-903.80	-7.6%

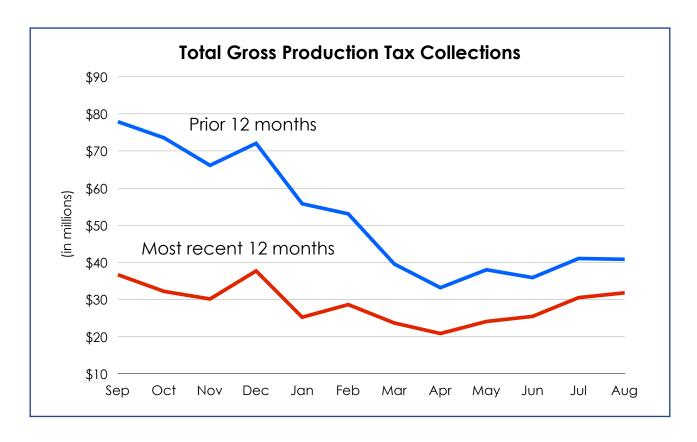
⁽¹⁾ Includes Collections for Counties and Municipalities

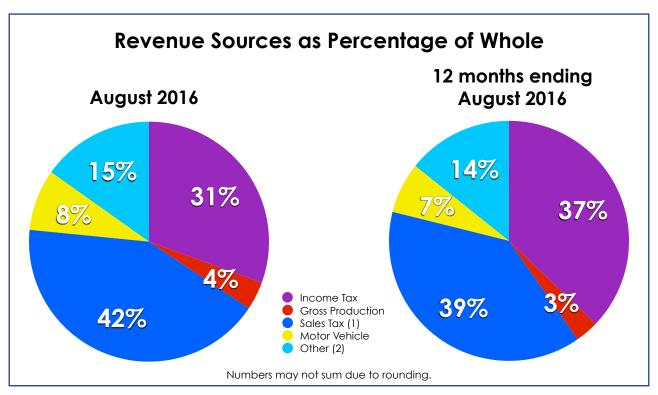
Details may not sum due to rounding.



⁽²⁾ Gross Collections from OTC

Gross Receipts to Treasury





⁽¹⁾ Includes Collections for Counties and Municipalities